

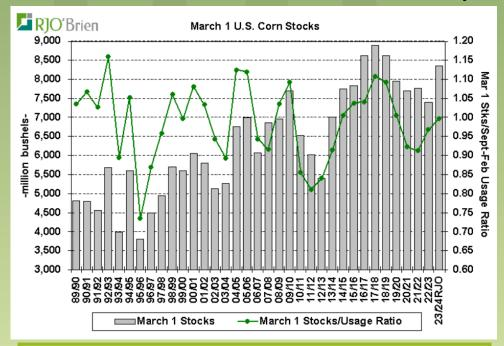
THE BUMP REPORT

Mother Nature provides no head starts

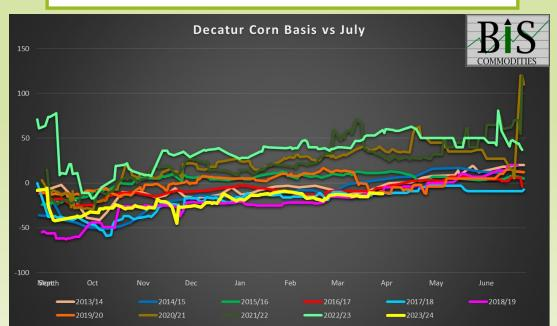
Corn		This week		LY	5 YR
CR, IA		28		10	0
Decatur		2		35	17
St Louis		17		43	35
Soybean	This week		l	LY	5 YR
CR , IA	-5		•	-65	-35
Decatur	7		***	38	23
St Louis	17		4	44	36

I remember last year the 1st part of April came in like a lamb and a good amount of farmers had a large head start on planting. I think we can easily say today that that is not looking promising. The perspective plantings report gave a lot of false hope on Thursday as the market made new recent highs all to be given back 2 trading days later. Headline news continues to add risk and volatility to the market. An article

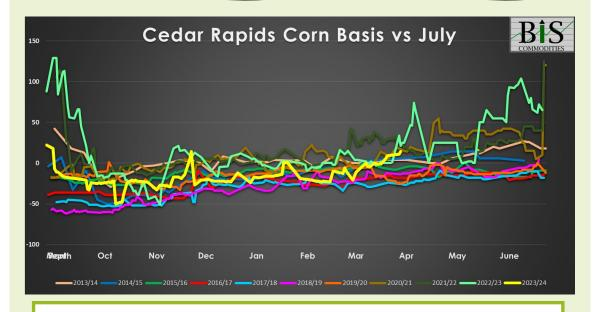
claiming the bird flu virus now confirmed in 5 dairy herds was supposedly transferred to a human working closely with the animals. Bloomberg ran a story Tuesday morning about China backing off corn imports and rumors that they were cancelling 1 MMTs of corn from Ukraine. On Good Friday the EPA also rolled out its electric truck mandate requiring majority of manufacturer sales from 2027-2032 be electric. EPA's rule would require 60% of new urban delivery trucks and 25% of long haul tractor sales to be electric by 2032.



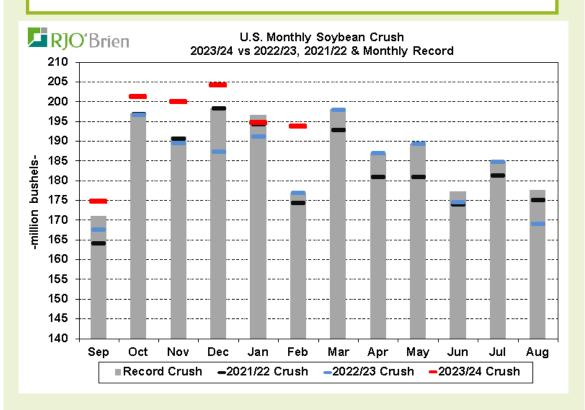
Mar 1 Stocks were reported at 8.3 bil bu, the 4th highest in history. By looking at basis across the country it is very prevalent where the excess is at today. Note: Decatur's historical basis vs Cedar Rapids. How long will it take the market to shift bushels from East to West?

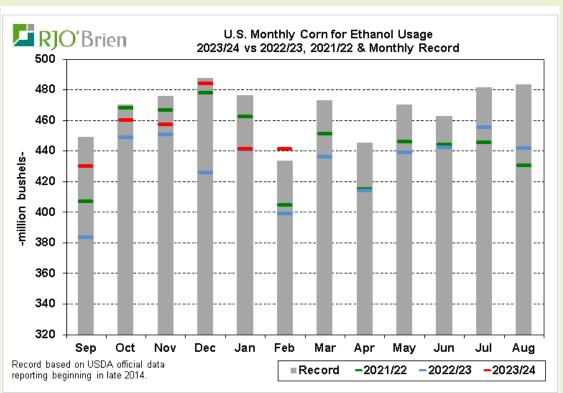


Collette's Question When was the 1st Intercollegiate women's basketball game held?



The monthly USDA oilseed crushing report was out Monday and even though below expectations Feb soybean crush blew away the previous record by 20 mil bushels.

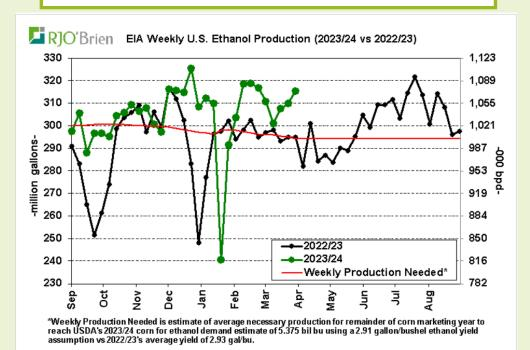




Corn used for Ethanol in February totaled 441.5 mil, a record for the month exceeding the 2018 record by roughly 8 mil bu. Cumulative usage of corn for the 1st half of the marketing year equals 2.714 bil bushels up 6.5% from last year.

Answer
April, 4 1896
(Stanford vs University of California)

Weekly Ethanol production continues to outpace last years production and the needed pace to meet the USDA's current forecast.

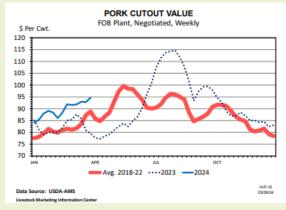


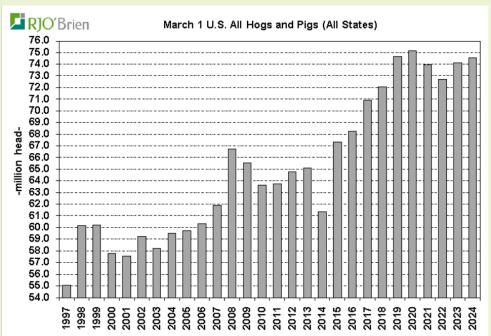
Official Census Data released for February

Corn Exports-211 Mil-(23% above weekly FGIS inspections)

Soybean Exports- 193 Mil

Wheat Exports-76 Mil





Upcoming Reports
USDA WASDE- April 11

This material has been prepared by a sales or trading employee or agent of BIS Commodities and is, or is in the nature of, a solicitation. This material is not a research report prepared by BIS Commodities Research Department. By accepting this communication, you agree that you are an experienced user of the futures markets, capable of making independent trading decisions, and agree that you are not, and will not, rely solely on this communication in making trading decisions. DISTRIBUTION IN SOME JURISDICTIONS MAY BE PROHIBITED OR RESTRICTED BY LAW. PERSONS IN POSSESSION OF THIS COMMUNICATION INDIRECTLY SHOULD INFORM THEM-SELVES ABOUT AND OBSERVE ANY SUCH PROHIBITION OR RESTRICTIONS. TO THE EXTENT THAT YOU HAVE RECEIVED THIS COMMUNICATION INDIRECTLY AND SOLICITATIONS ARE PROHIBITED IN YOUR JURISDICTION WITHOUT REGISTRATION, THE MARKET COMMENTARY IN THIS COMMUNICATION SHOULD NOT BE CONSIDERED A SOLICITATION.